



| Global Research | 00:01 GMT 14 November 2012 |

# **CNH – Introducing the Renminbi Globalisation Index**

- We launch the Standard Chartered RGI, which tracks the Renminbi's level of globalisation
- We also introduce our Offshore Renminbi Corporate Survey of local and global corporates
- As the CNY heads towards global reserve currency status, its broader use as a trade currency will be key
- Our measure of internationalisation has risen more than seven-fold since end-2010
- Singapore and London now each account for just over 10% of the RGI universe; Taiwan is next
- Our first Offshore Renminbi Corporate Survey shows strong appetite for offshore Renminbi activity

China's re-entry into the global economy was arguably the most important economic development of the past 30 years. One of the next major steps for China as it redefines its position in the world economy will be the emergence of the Chinese yuan (CNY) as a dominant currency in international trade and as a reserve currency. In this regard, rapidly increasing use of CNY for trade settlement and exponential growth in the offshore Renminbi (CNH) market are important milestones.

We have developed a new index to measure the extent of Renminbi internationalisation: the Standard Chartered Renminbi Globalisation Index (RGI). This index will allow us to track the ups and downs in the internationalisation process. We also introduce a comprehensive survey of local and global corporates that will help us to track the motives for, and next steps in, using the Renminbi offshore. We find a strong appetite among survey respondents to use the CNH market for China-related business. We will publish updates of the survey results quarterly and of the RGI once a month. Ultimately, we expect use of the CNH to reach a level to rival other reserve currencies.

This report is divided in three parts. Part I discusses the characteristics of major reserve currencies in history and compares them to the CNY today. Part II introduces the Standard Chartered RGI and the corporate survey, while Part III analyses their results. The Appendix provides technical details on how the RGI is constructed.

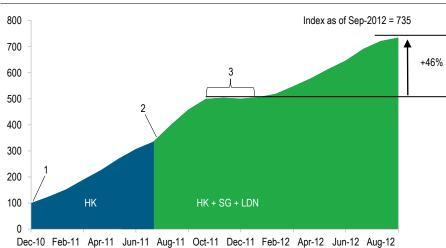


Figure 1: The RGI has grown more than seven-fold since December 2010

Note 1: An index base of 100 was set for Dec-2010, initially covering Hong Kong only Note 2: Singapore and London became Eligible Markets and were added to the RGI in Aug-2012 Note 3: Brief pauses in the RGI uptrend in Q4-2011 and Q1-2012 reflect a period of caution and market consolidation following late Q3-2011 market turbulence triggered by global risk aversion Source: Standard Chartered Research Kelvin Lau, +852 3983 8565 Kelvin.KH.Lau@sc.com

David Mann, +1 646 845 1279 David.Mann@sc.com

Marios Maratheftis, +971 4 508 3311 Marios.Maratheftis@sc.com

Sophii Weng, +1 212 667 0472 Jing-Jing.Weng@sc.com



#### I. Lessons from history for the CNY

#### Reserve currency status has many benefits (and pre-conditions)

The Renminbi's move towards reserve currency status could eventually lead to a truly multi-polar world in terms of reserve currencies, away from the current USD-dominated system. This would fundamentally alter the global financial system in a way not seen since the start of the Bretton Woods era in 1945.

Being a country with global reserve currency status carries major benefits. First, such a country is considered a safe haven in times of global risk aversion, even if it is the cause of the risk aversion. Second, wide international acceptance of a country's currency means it benefits from the famously described 'exorbitant privilege' (a term first used by France's Valéry Giscard d'Estaing to describe the USD's role in the global financial system in the 1960s). This means a currency is widely accepted as a store of value in itself because other countries use it to facilitate trade. China began to accelerate its push for Renminbi internationalisation in 2010. Over time, we expect the Renminbi to provide an attractive alternative to the USD, and share the gains of becoming a reserve currency status itself.

Historically, the country with the world's main reserve currency was usually the largest economy at the time. It has historically also usually been the largest exporter and net creditor. China is already the world's largest trading nation and a major global creditor. However, CNH assets may not match the depth and liquidity of the USD capital markets for a long time. Costs and ease of transactions have historically been a major determinant of reserve currency status. China is also an interesting case because it still has capital controls in place, even as policy makers push for greater international use of the Renminbi. Many would argue that full capital account convertibility is needed before the Renminbi can be taken seriously as a reserve currency.

#### II. The mechanics

#### The Standard Chartered Renminbi Globalisation Index (RGI)

Our index aims to measure overall growth in offshore Renminbi 'usage'. We count the currency's use as a store of wealth, a trade settlement currency and a means of capital raising, as well as its FX market trading volume. These are all key parts of the internationalisation story. The RGI also helps to identify inevitable setbacks on a promising long-term uptrend.

A detailed explanation of the methodology behind the RGI can be found in the Appendix. Here we summarise the key characteristics that help the index capture the CNH market's variety and increasing geographical scope:

- The RGI is computed on a monthly basis, based on four CNH market components with weights inversely proportional to their variance – (1) CNH deposits, (2) trade settlement and other international payments, (3) Dim Sum bonds and certificates of deposit (CDs) issued, and (4) FX turnover, all from an offshore perspective and denominated in Renminbi.
- We have chosen these components to represent the major areas of offshore Renminbi activity by corporates, and also taken into account the availability, reliability and trackability of the data.



- Both quantitative and qualitative thresholds are in place to determine an offshore market's eligibility for index inclusion. This adds scalability to our index as the CNH continues to extend its global reach.
- Location-specific data for each component is used to compute a corresponding global aggregate. The index initially covered only Hong Kong; Singapore and London were added in August 2011. As other centres, such as Taipei or New York, become more significant, we will add them to the index.

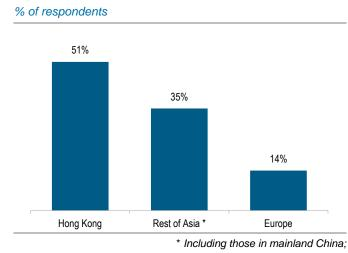
#### The Offshore Renminbi Corporate Survey

Complementing the RGI is the launch of our first Offshore Renminbi Corporate Survey. It is conducted independently by Asset Benchmark Research and will be conducted on a quarterly basis. The aim is not just to gauge the change in actual offshore Renminbi usage over the past six months, but also to measure expectations for the next six months. While the RGI tells us where things stand now, the survey gives us a forward-looking view, with the more qualitative questions providing added flavour and texture. Details on the factors that would motivate respondents to increase their offshore Renminbi use are particularly interesting.

Corporates in various locations are asked whether they are (or plan to be) involved in six main areas of offshore Renminbi activity:

- Offshore Renminbi deposits
- CNY trade settlement
- CNH FX transactions
- Dim Sum bond issuance
- CNH loans
- Portfolio investments in Renminbi

Top managers of companies in 16 locations were interviewed for our first survey, conducted between mid-October and early November. Respondents comprise a mix of multinationals and companies with a more local/regional focus. They are generally chosen for the survey because they are likely offshore Renminbi users. Figures 2 and 3 show the breakdown of respondents, by location and by the number of offshore Renminbi product types they use (current versus potential).



### Figure 3: A tendency to use more products

70 of respondents	%	ot	respondents	
-------------------	---	----	-------------	--

	No. of additional products respondents may use in 6 months' time								
No. of CNH products currently using	0	1	2	3	4	5	6		
0	23.66%	5.34%	1.53%	3.05%	3.05%	1.53%	0.76%		
1	4.58%	5.34%	1.53%	0.76%					
2	8.40%	5.34%	3.82%	0.76%					
3	9.16%	4.58%	1.53%	1.53%					
4	8.40%	2.29%	0.76%						
5	1.53%	0.76%							
6									

Sources: Asset Benchmark Research, Standard Chartered Research

**Figure 2: Respondent locations** 

Both the Standard Chartered RGI and the survey will become an integral part of *The Renminbi Insider* – our bi-monthly flagship report covering on- and offshore Renminbi macro and market developments. The next survey will be conducted in February 2013. We will continue to expand the number of respondents and geographical locations covered by the survey.

#### III. The results

#### The RGI - Recovery in all areas but deposits

Figure 1 on the front page shows the RGI going back to December 2010, at which point a base of 100 was set. This is a natural starting point. In H2-2010 the Renminbi was first being allowed to trade freely on a strictly offshore basis for non-trade-related purposes (which led to different onshore and offshore pricing, or CNY and CNH), and offshore Renminbi business was allowed to be developed freely as long as it does not involve the flow of Renminbi back into mainland China (non-trade cross-border Renminbi remittances are subject to quotas or case-by-case approval). The birth of CNH trading incentivised corporates to switch to Renminbi trade settlement, which boosted Renminbi deposits and, in turn, supported Dim Sum bond issuance.

It is therefore unsurprising to us that, in a little less than two years since December 2010, the RGI has grown more than seven times in size, and now stands at a reading of 735. Below are more of our observations on the RGI:

- The 'pause' in the uptrend in Q4-2011 and Q1-2012 reflected the setback in the CNH market then. This sell-off took place in September 2011, when the global financial markets were still reeling from the escalating European sovereign debt crisis. Growth expectations were scaled back on a global scale, led not only by the US and Europe, but also by mainland China. The CNH and Dim Sum bonds, which were among the last markets to succumb to risk aversion, sold off along with the rest of the Asian FX and credit universe. This left many investors shaken, and offshore Renminbi activity slowed markedly across all four of our index components in the subsequent months.
- While Renminbi deposits in Hong Kong have yet to return to pre-shock levels, the recovery in the RGI has been impressive, driven by a swift rebound in all three of the other index components. As of September 2012, the index was 46% higher than its previous 'peak' in Q4-2011. This is in line with our long-standing view that, looking beyond the deposit accumulation story, there is plenty of momentum behind further CNH market growth.
- We believe the stalling of Renminbi deposit growth in Hong Kong year-to-date has been driven by a combination of (1) more balanced import and export flows denominated in Renminbi; (2) the absence of CNY appreciation expectations; (3) the creation of new channels, such as R-QFII, to bring money back into China; and (4) leakage to other emerging Renminbi financial centres. While the days of exponential deposit growth in Hong Kong are likely to be difficult to repeat (barring further major policy liberalisation), we believe Hong Kong deposits are well supported by now-elevated CNH interest rates driven by bank competition. The likely resumption of CNY appreciation in 2013 should also help. More offshore users will also mean more accounts are opened.
- The expansion of the CNH's geographical reach has also helped to boost the RGI's performance over the past year. Both Singapore and London met the

index entry requirements in August 2011, and have since been contributing to headline RGI growth. They have so far been neck-and-neck in the race to become the next big offshore Renminbi financial centre. As of September, excluding Dim Sum bonds (which are global in nature and should not be associated with a particular location), the ratio of the relative sizes of Hong Kong, Singapore and London was 78:12:10.

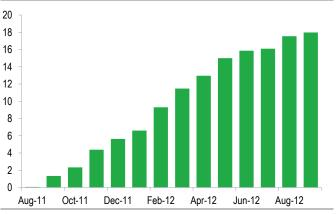
Looking ahead, there are a few things to keep an eye out for:

- Month-on-month growth in the RGI has slowed over the past several months, to 1.9% in September from 4.4% in August and 6.9% in July (Figure 4). This moderation has been broad-based. This could be a result of the downward adjustment in global growth expectations (led by China) in Q3-2012, and the subsequent hit to global sentiment. Over time, as the nominal base grows larger, double-digit month-on-month growth rates could be difficult to repeat. But for now, our expectation is that the bottoming of China's economy and a gradual recovery in 2013 will bring new impetus to the index.
- Both London and Singapore are looking to shift up a gear in their race to outdo each other. The second Hong Kong-London Forum, a private sector-led co-operation initiative between the two cities aimed at jointly promoting CNH business and developing CNH capabilities, will be held in London in early December. Singapore, meanwhile, recently issued full banking licences to two Chinese lenders, a move widely seen as paving the way for the establishment of a Renminbi clearing bank soon.
- Taiwan is set to have a CNY clearing bank before Singapore, possibly before end-2012, after the signing of a Memorandum of Understanding by the central banks on both sides of the Taiwan straits in late August. As outlined in our latest *Renminbi Insider* report, we expect the extension of Renminbi business to Taiwan's Domestic Banking Units (DBUs) from Offshore Banking Units (OBUs) to lead to a surge in Renminbi activity in Taipei. For example, Renminbi deposits in Taiwan are set to surge to CNY 150bn by end-2013, in our view, from CNY 18bn as of September 2012 (Figure 5). We project that Taipei will qualify for RGI inclusion as early as H1-2013; when that happens, the pie will get bigger.



#### Figure 4: Not immune to the global slowdown Change in RGI, % m/m





Sources: CBC, Standard Chartered Research



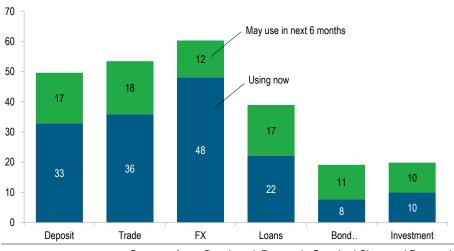
#### The Renminbi offshore survey results

Our inaugural survey results confirm strong underlying growth momentum over the past six months across the key CNH products (Figure 7). They also provide a forward-looking view suggesting that the GRI is likely to remain on an uptrend in the next six months (Figure 8). We summarise other key observations below.

- 76% of our respondents are either conducting business in at least one of the six areas of offshore Renminbi activity we asked about, or may consider doing so over the next six months (Figure 3).
- Existing offshore Renminbi users are more willing to expand their usage, with 48% saying they may start to use one or more of the offshore Renminbi products they are not currently using in the next six months. This contrasts with only 39% for current non-users (Figure 3).
- The most common offshore use of Renminbi is for FX transactions (by almost half of our respondents, or 60% if one includes potential users), driven by hedging needs (Figures 6 and 10).
- For Renminbi trade settlement, potential users are mainly eyeing the benefits of better FX risk management, while a higher share of existing users appreciate the improvement in timeliness or are doing so at the request of onshore counterparts (Figure 9).
- According to the survey responses, the two main drivers of Dim Sum bond issuance are the lower cost of funds and the expansion of financing channels; more than half of the relevant respondents said they will use the proceeds to make investments onshore (Figures 11 and 12).
- The need to fund investment in, and finance trade with, China is set to drive future growth in CNH loans (Figure 13).

We also had the opportunity to conduct one-on-one interviews with some of our respondents. Below are key takeaways and quotes:

 On the question "What qualities do you look for in a Renminbi offshore financial centre?", answers ranged included liquidity, stability, China's backing, genuine currency need (as opposed to speculation), system efficiency, risk management, infrastructure and network.



### Figure 6: CNH FX is the most widely used product

Current and potential users (% of respondents)

Sources: Asset Benchmark Research, Standard Chartered Research



*"I think the necessary quality for a Renminbi centre should include first of all a lot of people actually holding sufficient deposits."* – Company A (Hong Kong corporate).

"A lot of participation from the users will create a better market." -Company B (Hong Kong corporate).

 Answers to the question "What are the key challenges to using RMB offshore?" included pricing, currency fluctuation, scepticism towards the system, operational procedures for settlement, limited usage of CNH offshore, and cumbersome regulatory and administrative requirements.

"The key challenges are risk in currency exchange management and the procedure for the settlement – operational procedure, whether it's efficient, is also very important to us."

Company C (Multinational corporate in Hong Kong and headquartered in Japan)

"Not sure – this is something we are still just exploring."

 Company D (multinational corporate in Singapore, headquartered in the US, already using four of the six main Renminbi products)

 We also asked a question specifically targeting multinationals: "Was it difficult to convince your headquarters to do Renminbi business in [respondent's location]?" None of the relevant respondents indicated any difficulty *per se*. One (headquartered in mainland China) is already managing its FX out of Hong Kong anyway, while another mentioned that a bit of persuasion was needed – see below.

"We shouldn't use the word difficult. We have to prove to them how viable and feasible it could be to do RMB business. Because for our customers – they didn't have any special requests for us to trade in RMB currency." – Company C



#### **IV.** Future enhancements

#### Incorporating 'ease of use'

We will continue to look for ways to improve the RGI index to make it even more representative of the necessary conditions to become a reserve currency. The forward-looking components of our survey provide useful insights into this. One message from both the academic literature and market participants is that 'ease of use' is paramount in a reserve currency. It is difficult to see companies choosing to use a currency in which it is more costly to transact. This is directly linked to the breadth and depth of the market and to regulatory constraints. We will look for a way to measure this in a sub-index that could be added to the RGI.

We will also build a benchmark against which to compare the RGI. The most logical comparison would be to current reserve currencies; the GBP and USD are the best examples. This is not immediately needed, however, given that the Renminbi is still far from achieving reserve currency status on many of the key metrics.

#### About Asset Benchmark Research

Asset Benchmark Research conducts in-depth, product-specific surveys in Asia's financial markets. Part of the group that publishes The Asset magazine, the research team specialises in accessing senior corporate decision-makers and institutional investors to provide accurate quantitative and qualitative data to assist in management decisions.



#### Appendix: Standard Chartered RGI methodology

#### Index computation and components

Four parameters were chosen for the calculation of the Index, as they best represent the major areas of offshore Renminbi activity by corporates. The weights of each parameter (WD, WT, WS and WF) are inversely proportional to their variance. The index level for each month, in respect of the immediately preceding month, is computed in accordance with the following formula:

 $GRI(t) = GRI(t-1) \times \left[ WD \times \frac{DEPO(t)}{DEPO(t-1)} + WT \times \frac{TSIP(t)}{TSIP(t-1)} + WS \times \frac{DSCD(t)}{DSCD(t-1)} + WF \times \frac{FXTO(t)}{FXTO(t-1)} \right]$ 

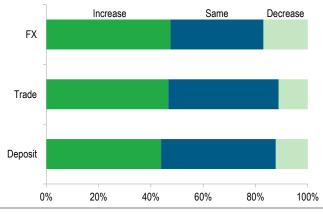
where (sources in brackets):

- RGI(t) means, in respect of month t, the Index level as calculated, with a base of 100 as of December 2010;
- DEPO(t) means, in respect of month t, the sum of the three-month moving average of offshore Renminbi deposits outstanding across eligible markets (local central banks, monetary authorities, or other credible official sources, using the latest data available if not regularly reported);
- **TSIP(t)** means, in respect of month t, the sum of the three-month moving average of monthly Renminbi trade settlement and other Renminbi international payments across eligible markets (SWIFT WATCH);
- DSCD(t) means, in respect of month t, the three-month moving average of outstanding issues of Dim Sum bonds and offshore Renminbi-denominated CDs globally (Bloomberg); and
- **FXTO(t)** means, in respect of month t, the sum of the three-month moving average of monthly offshore Renminbi (CNH) FX trading turnover across eligible markets (Standard Chartered's own estimates).

An **eligible market** refers to an offshore market that has met the three main eligibility criteria for it to be included in the index. First, data on the market needs to be available, reliable and trackable over time. Second, an eligible market, for the month when it is first added to the index, must have offshore Renminbi flows equal to or larger than the size of Hong Kong's as of the index base year. Third, the market needs to be widely recognised as an offshore Renminbi centre, or have the potential to become one.

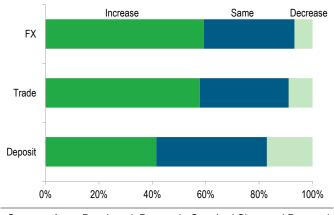


# Figure 7: Change in usage over the past six months % of respondents



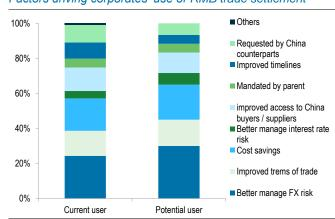
Sources: Asset Benchmark Research, Standard Chartered Research

# Figure 8: Expected change in usage in the next six months % of respondents



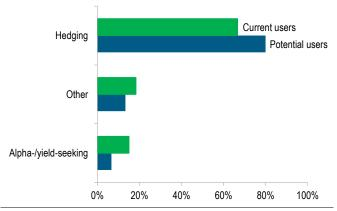
Sources: Asset Benchmark Research, Standard Chartered Research

#### **Figure 9: FX risk management drives RMB invoicing** *Factors driving corporates' use of RMB trade settlement*



Sources: Asset Benchmark Research, Standard Chartered Research

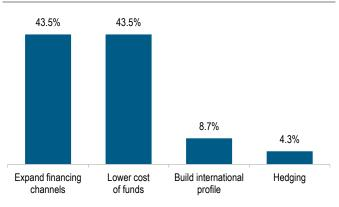
Figure 10: Hedging is the main purpose for FX use



Main purpose of CNH FX transactions (% of respondents)

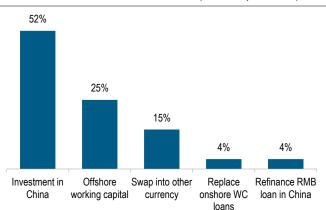
Sources: Asset Benchmark Research, Standard Chartered Research

#### Figure 11: Lower costs, diversification of financing tools Motivations for considering RMB bond issuance



Sources: Asset Benchmark Research, Standard Chartered Research

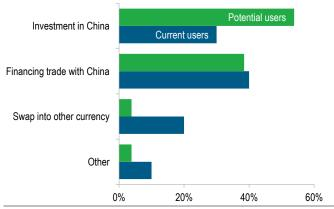
#### Figure 12: Investment in China is the main driver Uses for funds raised via CNH bonds (% of respondents)



Sources: Asset Benchmark Research, Standard Chartered Research



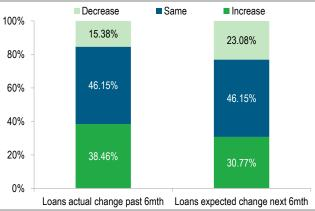
#### Figure 13: China-related business is the main driver of loans Main purpose of CNH loans (% of respondents)



#### Sources: Asset Benchmark Research, Standard Chartered Research

## Figure 14: Most respondents are positive on CNH loans





Sources: Asset Benchmark Research, Standard Chartered Research

### **Disclosures Appendix**

Analyst Certification Disclosure: The research analyst or analysts responsible for the content of this research report certify that: (1) the views expressed and attributed to the research analyst or analysts in the research report accurately reflect their personal opinion(s) about the subject securities and issuers and/or other subject matter as appropriate; and, (2) no part of his or her compensation was, is or will be directly or indirectly related to the specific recommendations or views contained in this research report. On a general basis, the efficacy of recommendations is a factor in the performance appraisals of analysts

Global Disclaimer: Standard Chartered Bank and or its affiliates ("SCB") makes no representation or warranty of any kind, express, implied or statutory regarding this document or any information contained or referred to on the document. The information in this document is provided for information purposes only. It does not constitute any offer, recommendation or solicitation to any person to enter into any transaction or adopt any hedging, trading or investment strategy, nor does it constitute any prediction of likely future movements in rates or prices, or represent that any such future movements will not exceed those shown in any illustration. The stated price of the securities mentioned herein, if any, is as of the date indicated and is not any representation that any transaction can be effected at this price. While all reasonable care has been taken in preparing this document, no responsibility or liability is accepted for errors of fact or for any opinion expressed herein. The contents of this document may not be suitable for all investors as it has not been prepared with regard to the specific investment objectives or financial situation of any particular person. Any investments discussed may not be suitable for all investors. Users of this document should seek professional advice regarding the appropriateness of investing in any securities, financial instruments or investment strategies referred to on this document and should understand that statements regarding future prospects may not be realised. Opinions, forecasts, assumptions, estimates, derived valuations, projections and price target(s), if any, contained in this document are as of the date indicated and are subject to change at any time without prior notice. Our recommendations are under constant review. The value and income of any of the securities or financial instruments mentioned in this document can fall as well as rise and an investor may get back less than invested. Future returns are not guaranteed, and a loss of original capital may be incurred. Foreign-currency denominated securities and financial instruments are subject to fluctuation in exchange rates that could have a positive or adverse effect on the value, price or income of such securities and financial instruments. Past performance is not indicative of comparable future results and no representation or warranty is made regarding future performance. While we endeavour to update on a reasonable basis the information and opinions contained herein, there may be regulatory, compliance or other reasons that prevent us from doing so. Accordingly, information may be available to us which is not reflected in this material, and we may have acted upon or used the information prior to or immediately following its publication. SCB is not a legal or tax adviser, and is not purporting to provide legal or tax advice. Independent legal and/or tax advice should be sought for any queries relating to the legal or tax implications of any investment. SCB, and/or a connected company, may have a position in any of the securities, instruments or currencies mentioned in this document. SCB and/or any member of the SCB group of companies or its respective officers, directors, employee benefit programmes or employees, including persons involved in the preparation or issuance of this document may at any time, to the extent permitted by applicable law and/or regulation, be long or short any securities or financial instruments referred to in this document and on the website or have a material interest in any such securities or related investment, or may be the only market maker in relation to such investments, or provide, or have provided advice, investment banking or other services, to issuers of such investments. SCB has in place policies and procedures and physical information walls between its Research Department and differing public and private business functions to help ensure confidential information, including 'inside' information is not disclosed unless in line with its policies and procedures and the rules of its regulators. Data, opinions and other information appearing herein may have been obtained from public sources. SCB makes no representation or warranty as to the accuracy or completeness of such information obtained from public sources. You are advised to make your own independent judgment (with the advice of your professional advisers as necessary) with respect to any matter contained herein and not rely on this document as the basis for making any trading, hedging or investment decision. SCB accepts no liability and will not be liable for any loss or damage arising directly or indirectly (including special, incidental, consequential, punitive or exemplary damages) from use of this document, howsoever arising, and including any loss, damage or expense arising from, but not limited to, any defect, error, imperfection, fault, mistake or inaccuracy with this document, its contents or associated services, or due to any unavailability of the document or any part thereof or any contents or associated services. This material is for the use of intended recipients only and, in any jurisdiction in which distribution to private/retail customers would require registration or licensing of the distributor which the distributor does not currently have, this document is intended solely for distribution to professional and institutional investors.

Country-Specific Disclosures – If you are receiving this document in any of the countries listed below, please note the following: United Kingdom and European Economic Area: SCB is authorised and regulated in the United Kingdom by the Financial Services Authority (FSA). This communication is not directed at Retail Clients in the European Economic Area as defined by Directive 2004/39/EC. Nothing in this document constitutes a personal recommendation or investment advice as defined by Directive 2004/39/EC. Australia: The Australian Financial Services License for SCB is License No: 246833 with the following Australian Registered Business Number (ARBN: 097571778). Australian investors should note that this document was prepared for wholesale investors only within the meaning of section 761G of the Australian Corporations Act 2011 and the Corporations Regulations. This document is not directed at persons who are "retail clients" as defined in the Australian Corporations Act 2011. **Brazil:** SCB disclosures pursuant to the Securities Exchange Commission of Brazil ("CVM") Instruction 483/10: This research has not been produced in Brazil. The report has been prepared by the research analyst(s) in an autonomous and independent way, including in relation to SCB. THE SECURITIES MENTIONED IN THIS REPORT HAVE NOT BEEN AND WILL NOT BE REGISTERED PURSUANT TO THE REQUIREMENTS OF THE SECURITIES AND EXCHANGE COMMISSION OF BRAZIL AND MAY NOT BE OFFERED OR SOLD IN BRAZIL EXCEPT PURSUANT TO AN APPLICABLE EXEMPTION FROM THE REGISTRATION REQUIREMENTS AND IN COMPLIANCE WITH THE SECURITIES LAWS OF BRAZIL. China: This document is being distributed in China by, and is attributable to, Standard Chartered Bank (China) Limited which is mainly regulated by China Banking Regulatory Commission (CBRC), State Administration of Foreign Exchange (SAFE), and People's Bank of China (PBoC). Hong Kong: This document, except for any portion advising on or facilitating any decision on futures contracts trading, is being distributed in Hong Kong by, and is attributable to, Standard Chartered Bank (Hong Kong) Limited which is regulated by the Hong Kong Monetary Authority. Japan: This document is being distributed to Specified Investors, as defined by the Financial Instruments and Exchange Law of Japan (FIEL), for information only and not for the purpose of soliciting any Financial Instruments Transactions as defined by the FIEL or any Specified Deposits, etc. as defined by the Banking Law of Japan. Singapore: This document is being distributed in Singapore by SCB Singapore branch, only to accredited investors, expert investors or institutional investors, as defined in the Securities and Futures Act, Chapter 289 of Singapore. Recipients in Singapore should contact SCB Singapore branch in relation to any matters arising from, or in connection with, this document. South Africa: SCB is licensed as a Financial Services Provider in terms of Section 8 of the Financial Advisory and Intermediary Services Act 37 of 2002. SCB is a Registered Credit Provider in terms of the National Credit Act 34 of 2005 under registration number NCRCP4. UAE (DIFC): SCB is regulated in the Dubai International Financial Centre by the Dubai Financial Services Authority. This document is intended for use only by Professional Clients and should not be relied upon by or be distributed to Retail Clients. **United States:** Except for any documents relating to foreign exchange, FX or global FX, Rates or Commodities, distribution of this document in the United States or to US persons is intended to be solely to major institutional investors as defined in Rule 15a-6(a)(2) under the US Securities Act of 1934. All US persons that receive this document by their acceptance thereof represent and agree that they are a major institutional investor and understand the risks involved in executing transactions in securities. Any US recipient of this document wanting additional information or to effect any transaction in any security or financial instrument mentioned herein, must do so by contacting a registered representative of Standard Chartered Securities (North America) Inc., 1095 Avenue of the Americas, New York, N.Y. 10036, US, tel + 1 212 667 0700. WE DO NOT OFFER OR SELL SECURITIES TO U.S. PERSONS UNLESS EITHER (A) THOSE SECURITIES ARE REGISTERED FOR SALE WITH THE U.S. SECURITIES AND EXCHANGE COMMISSION AND WITH ALL APPROPRIATE U.S. STATE AUTHORITIES; OR (B) THE SECURITIES OR THE SPECIFIC TRANSACTION QUALIFY FOR AN EXEMPTION UNDER THE U.S. FEDERAL AND STATE SECURITIES LAWS NOR DO WE OFFER OR SELL SECURITIES TO U.S. PERSONS UNLESS (i) WE, OUR AFFILIATED COMPANY AND THE APPROPRIATE PERSONNEL ARE PROPERLY REGISTERED OR LICENSED TO CONDUCT BUSINESS; OR (ii) WE, OUR AFFILIATED COMPANY AND THE APPROPRIATE PERSONNEL ARE PROPERLY REGISTERED OR LICENSED TO CONDUCT BUSINESS; OR (ii) WE, OUR AFFILIATED COMPANY AND THE APPROPRIATE PERSONNEL ARE PROPERLY REGISTERED OR LICENSED TO CONDUCT BUSINESS; OR (ii) WE, OUR AFFILIATED COMPANY AND THE APPROPRIATE PERSONNEL ARE PROPERLY REGISTERED OR LICENSED TO CONDUCT BUSINESS; OR (ii) WE, OUR AFFILIATED COMPANY AND THE APPROPRIATE PERSONNEL ARE PROPERLY REGISTERED OR LICENSED TO CONDUCT BUSINESS; OR (ii) WE, OUR AFFILIATED COMPANY AND THE APPROPRIATE PERSONNEL ARE PROPERLY REGISTERED OR LICENSED TO CONDUCT BUSINESS; OR (ii) WE, OUR AFFILIATED COMPANY AND THE APPROPRIATE PERSONNEL ARE PROPERLY REGISTERED OR LICENSED TO CONDUCT BUSINESS; OR (ii) WE, OUR AFFILIATED COMPANY AND THE APPROPRIATE PERSONNEL ARE PROPERLY REGISTERED OR LICENSED TO CONDUCT BUSINESS; OR (ii) WE, OUR AFFILIATED COMPANY AND THE APPROPRIATE PERSONNEL ARE PROPERLY REGISTERED OR LICENSED TO CONDUCT BUSINESS; OR (ii) WE, OUR AFFILIATED COMPANY AND THE APPROPRIATE PERSONNEL ARE PROPERLY REGISTERED OR LICENSED TO CONDUCT BUSINESS; OR (ii) WE, OUR AFFILIATED COMPANY AND THE APPROPRIATE PERSONNEL APPROPRIA PERSONNEL QUALIFY FOR EXEMPTIONS UNDER APPLICABLE U.S. FEDERAL AND STATE LAWS.

© Copyright 2012 Standard Chartered Bank and its affiliates. All rights reserved. All copyrights subsisting and arising out of all materials, text, articles and information contained herein is the property of Standard Chartered Bank and/or its affiliates, and may not be reproduced, redistributed, amended, modified, adapted, transmitted in any way without the prior written permission of Standard Chartered Bank.

Document approved by **Marios Maratheftis** Global Head of Regional Research

Data available as of 00:01 GMT 14 November 2012

Document is released at 00:01 GMT 14 November 2012